

YI JINN INDUSTRIAL CO., LTD.



宏洲纖維

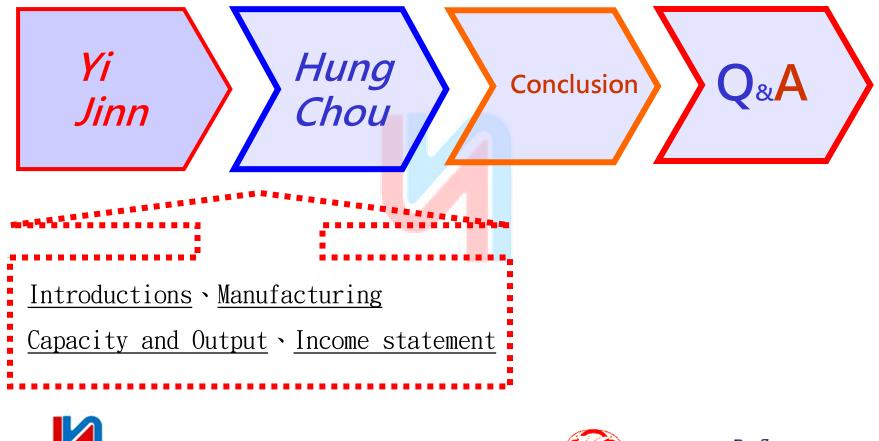
1

2021 Investor Conference



業股份有眼公司

簡報內容方式













Institutional investors of 2021









Introduction of Yi Jinn

- Establishment : 1981
- Concept : Innovation, Integrity, Growth and Collaboration
- Main Operation: Business of man-made and nature fiber, real estate
- Purchase factory in Tainan(2011), which produce POY&DTY •
- Acquisition Kwang Ming by stocks (2013) in 46.56%
- Acquisition Hung Chou by stocks (2015) in 40.57%
- Capital : NTD 3 billion
- Revenue in 2019 : NTD 40.7 billion
- Revenue in 2020 : NTD 27.1 billion

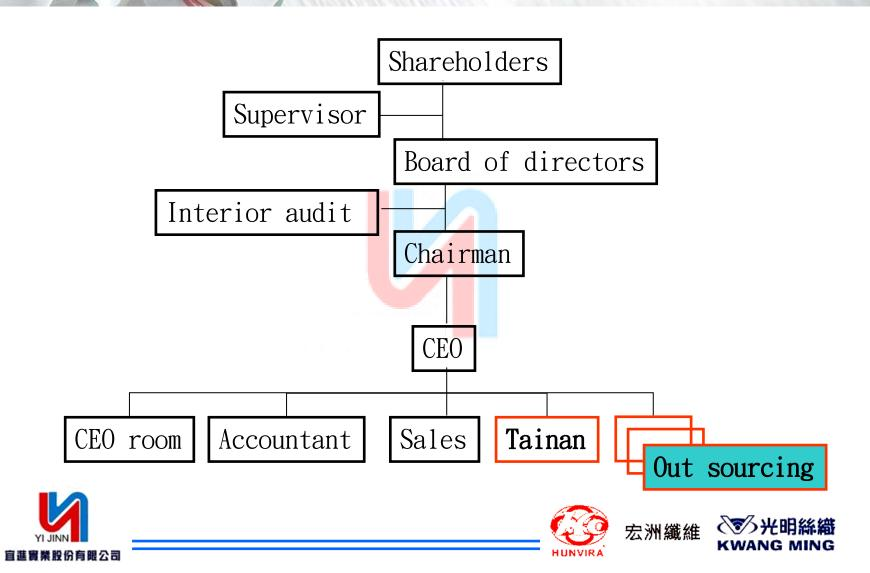








Construction



Nov

Out source processing

Out sourcing : **industrial TAPE** Application : facility of aviation and transportat Area : USA, Japan, France...etc.

Selling volume : 148,777 thousand yards in 2017 154,804 thousand yards in 2018 161,102 thousand yards in 2019 164,143 thousand yards in 2020 151,679 thousand yards in 2021 (Jan~Nov)





Proportion of the company's individual revenue: 74%









Income statement of Yi Jinn

Unit: thousand NTD

				-		
Unit: thousand NTD	2020	%	Q1~Q3 2021	%		
Sales revenue	2,707,215		3,086,383			
Costs	2,501,874	92	92 2,667,923			
Gross profit	205,341	8	8 418,460			
Profit	556,686		356,589			
Profit attributable to owners of parent	644,257		211,608			
EPS	2.89		0.95			
YIJINN WILLIN						







Institutional investors of 2021









Introduction of Hung Chou

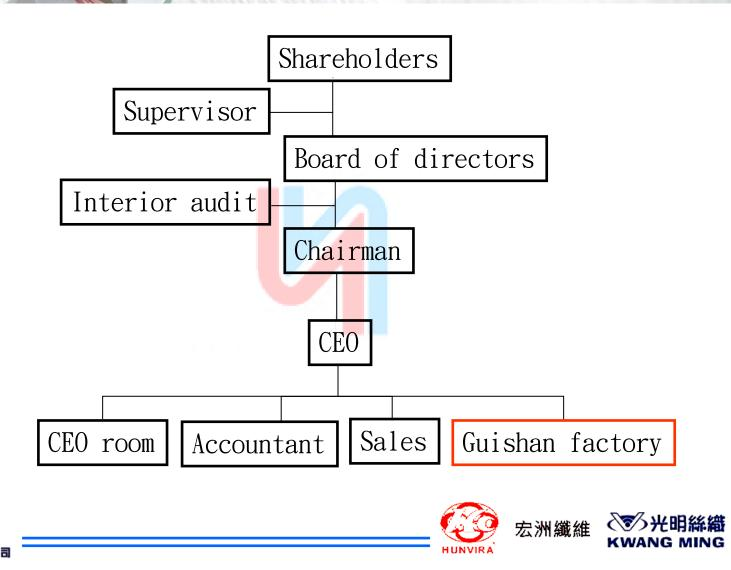
- Establishment : 1968
- Set up on Dihua street
- Produce and sale POY
- Acquire by Yi Jinn in 2015
- Relocate in Neihu district in order to have better development
- Capital : NTD1.3 billion
- Revenue in 2019 : NTD 29.5 billion
- Revenue in 2020 : NTD 15.6 billion







Construction







Polyester fiber manufacturing

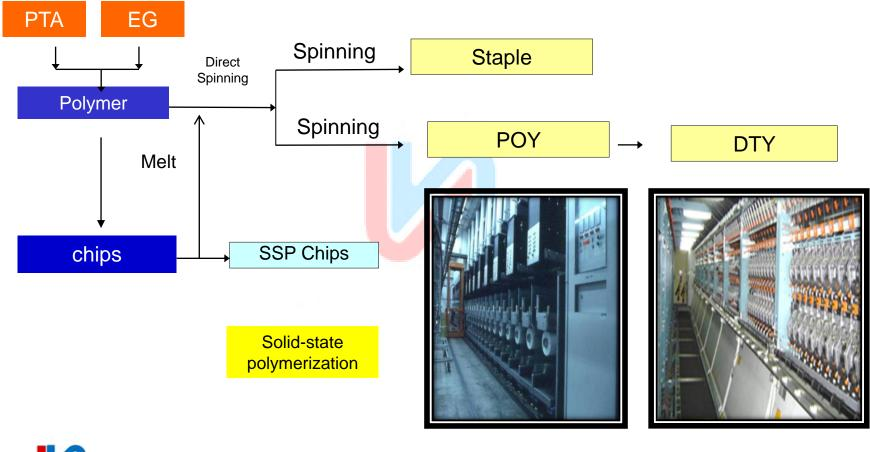






HUNVIRA

Polyester fiber manufacturing process









Hung Chou- Guishan factory

Main product: Poly chip & Poly fiber



• Polymerization capacity : 9,000T/month Recent output : 7,800T/month

• POY production line capacity : 7,200T/month Recent output : 6,800T/month

Facility	Amount
Polymerization	1 line
POY production line	21 line







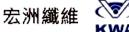
Income statement of Hung Chou

Unit : thousand NTD

Unit : thousand NTD	2020	%	Q1~Q3 of 2021	%
Sales revenue	1,558,963		2,131,349	
Costs	1,631, <mark>82</mark> 7		2,005,996	
Gross profit	(72,864)	(5)	125,353	6
Profit	(162,038)	(11) 61,420		3
EPS	(1.23)		0.46	







SWOT analysis

(S) Strengt	 Image: Constant series of the s	(O) portunit	 Increasing of domestic and Asian markets Develop both F fabric (fashion and function), to be more competitive. Combination of upstream and downstream industries, easy to develop innovative products
(W) Weakness	 Too focus on common products Mainly focus on production, fewer crucial techniques Hard to make market segment Hard to join international organization, trading being obstructed 	(T) Threats	 Low price: highly competitive with South-east country, China and Korea High price: high competitive with European country, USA and Japan Low Tariff protection, easily be dumped











Yi Jinn has been engaged in fiber industry for 40 years, from the peak to the growth, maintain our spirit of integrity and collaboration by keeping research and development. Integrate raw material, DTY and production of cloth by acquiring Kwang Ming and Hung Chou.









Healthy Life

> 2017 Join the production supply chain of the United States well-known 37.5[™] technology yarn. This helps body manage the moisture in microclimate to keep body in "37.5 zone" of comfort and performance.









Concept of leading



Maintaining the attitude of innovation, integrity, growth and collaboration from 1981. Assistance and trust between relations of labor and capital makes company stronger and stronger.

Our company keep developing high quality and highly adding value products. We would improve our production, and integrate upstream and lowstream in the future, becoming much stronger Yi Jinn.

Chairman Cheng-Tien Chan Position: Chairman of <u>YiJinn</u>, <u>Hung Chou</u> and <u>Kwang Ming</u> B.O.D. Taiwan Man-made Fiber Industries Association

B.O.D. Chinese National Federation of Industries









Yi Jian Group's recent investment in real estate overview

				單位:萬元	
青置日期	所有權人	坪 (不含車 位)	車位	取得價格	投報率%
017.10.05	宜進 光明 大田	1638.88		196,748	合建
017.12.22	宜進	1141.51	16	61,000	3.10%
018.01.10	大田	165.39	4	12,483	2.86%
018.03.01	大宜	<mark>94</mark> 30.44		190,000	變更
018.7.26	宜進	3248.22	90	98,227	預售
018.03.26 ò	宜 進 田 使 明 宏 洲	12975.22	102	444,847	2.73%
019.09	宜進	450.00		54,000	1.70%
				1,057,305	
	o17.10.05 017.12.22 018.01.10 018.03.01 018.7.26 018.03.26 ò 021.12	宜進 17.10.05 光明 大田 17.12.22 宜進 18.01.10 大田 18.03.01 大宜 18.7.26 宜進 18.03.26 全進 大田 ○ ② ○ <t< td=""><td>11日期 川有准八 位) 11111 1638.88 大田 1638.88 大田 1638.88 11111 1141.51 118.01.10 大田 118.03.01 大田 118.03.01 大宜 118.03.02 宜進 118.03.26 宜進 大田 12975.22 光明 12975.22 光明 021.12</td><td>山田山田川有准八山</td><td>血日期川有准八平位平位取代損俗宜進 第101.10.5宜進 光明1638.88196,748107.12.22宜進1141.511661,000108.01.10大田165.39412,483108.03.01大宜9430.44190,000108.7.26宜進3248.229098,227108.03.26宜進12975.22102444,847δ億東 光明12975.22102444,847021.12宏洲450.0054,000</td></t<>	11日期 川有准八 位) 11111 1638.88 大田 1638.88 大田 1638.88 11111 1141.51 118.01.10 大田 118.03.01 大田 118.03.01 大宜 118.03.02 宜進 118.03.26 宜進 大田 12975.22 光明 12975.22 光明 021.12	山田山田川有准八山	血日期川有准八平位平位取代損俗宜進 第101.10.5宜進 光明1638.88196,748107.12.22宜進1141.511661,000108.01.10大田165.39412,483108.03.01大宜9430.44190,000108.7.26宜進3248.229098,227108.03.26宜進12975.22102444,847 δ 億東 光明12975.22102444,847021.12宏洲450.0054,000



Thank you for listening!

Q & A





